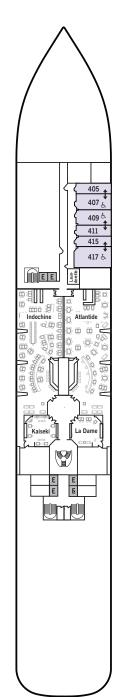
SILVER MUSE – Deck Plans

Effective until June 3rd 2020


(For voyages from June 4th 2020, please go to page 3)





Atlantide Indochine Kaiseki

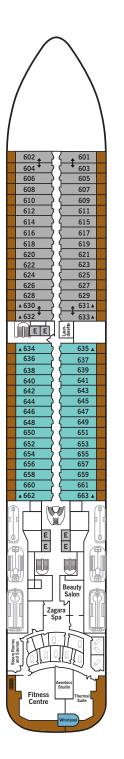
La Dame



DECK 5

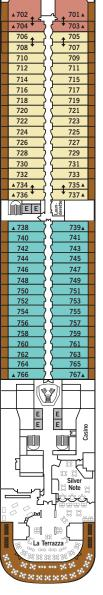
Reception/ **Guest Relations** Shore Concierge Dolce Vita Venetian Lounge

Cruise Consultant



DECK 6

Zagara Beauty Spa Fitness Centre



DECK 7

La Terrazza Silver Note Casino

810

814

816

818

820

822

824

826

828

830

EE

▲836

838 840

842 844

846

848

850 852

854

856

858

860

862

809

815

817

819

821

823

825

827

829

831

\$33A 835A

837▲

839 841

843 845

847

849 851

853

855

857

859

861

863


Connoisseur's Corner Boutique Arts Café Conference/

Card Room

DECK 8

Pool Bar The Grill

Whirlpool Area

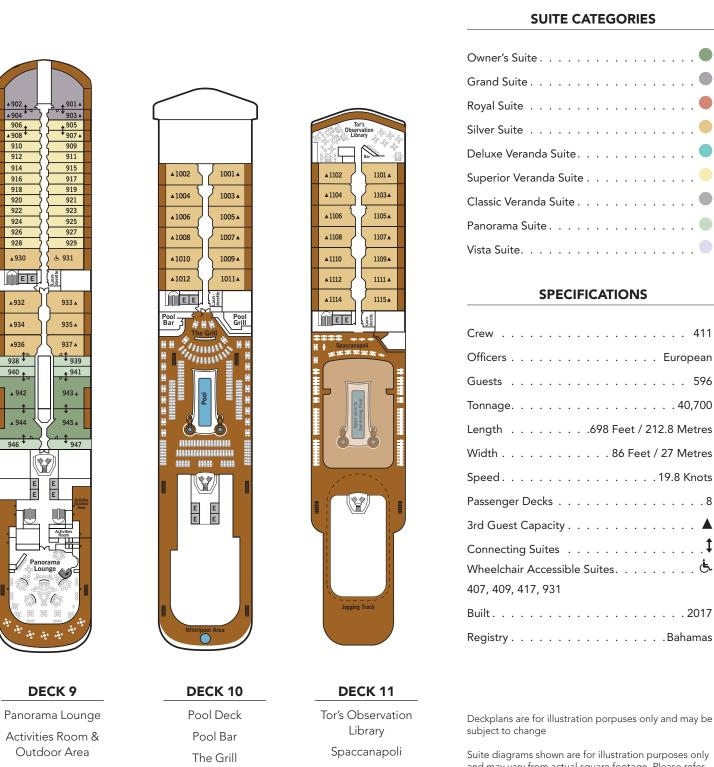


DESCRIPTION OF THE PARTY OF THE

Officers European Width 86 Feet / 27 Metres

Library Jogging Track

and may vary from actual square footage. Please refer to suite specifications for square footage.



• Plush Etro® bathrobes

• BVLGARI® bath amenities, plus a choice of other European brands

• Complimentary Wifi for all suites

 Personalised stationery Umbrella

Hair dryer

• Wall mounted USB-C mobile device chargers

Direct-dial telephone(s)

• iHome Radio / Alarm charging station (with USB cable or Qi wireless charging), NFC Bluetooth connectivity



OWNER'S SUITE

Available as a one-bedroom configuration or as a two-bedroom by adjoining with a Panorama suite (as illustrated)

ONE BEDROOM: 947-1055 SQ FT / 88-98 M² INCLUDING VERANDA (129 SQ FT / 12 M²)

TWO BEDROOM: 1281-1389 SQ FT / 119-129 M² INCLUDING VERANDA (129 SQ FT / 12 M²)

- Large teak veranda with patio furniture and floor-to-ceiling glass doors; bedroom two has additional large picture window
- Living room with sitting area; bedroom two has additional sitting area
- Separate dining area
- Twin beds or king-sized bed; bedroom two has additional twin beds or queen-
- Marble bathroom with double vanity, separate shower and full-sized bath. plus a powder room; bedroom two has additional marble bathroom with shower
- Savoir® Beds mattresses and a choice of pillows
- Walk-in wardrobe(s) with personal safe
- Vanity table(s)
- Writing desk(s)
- One 55" / 140 cm and one 42" / 106 cm flat-screen HD TV in main suite, plus two 42" / 106 cm flat-screen HD TVs in bedroom two
- Interactive Media Library
- Bose® Sound Touch 30 with Bluetooth connectivity
- Illy® espresso machine
- Unlimited Premium Wifi



GRAND SUITE

Available as a one-bedroom configuration or as two bedrooms by adjoining with a Veranda Suite (as illustrated).

ONE BEDROOM: 1572 SQ FT / 146 M² INCLUDING VERANDA: (570 SQ FT / 53 M²) TWO BEDROOM: 1970 SQ FT / 183 M² INCLUDING VERANDA: (635 SQ FT / 59 M²)

DECK 9:

ONE BEDROOM: 1472 SQ FT / 137 M² INCLUDING VERANDA: (474 SQ FT / 44 M²) TWO REDROOM: 1873 SO ET / 174 M2 INCLUDING VERANDA: (538 SQ FT / 50 M²)

- Two teak verandas with patio furniture and floor-to-ceiling glass doors; bedroom two has additional veranda
- Living room with convertible sofa to accommodate an additional guest
- Sitting area; bedroom two has additional sitting area
- Separate dining area
- Twin beds or king-sized bed; bedroom two has additional twin beds or queen-
- Marble bathroom with double vanity, separate shower and full-sized bath. plus a powder room; bedroom two has additional marble bathroom with full-sized bath
- Savoir® Beds mattresses and a choice of pillows
- Walk-in wardrobe(s) with personal safe
- Vanity table(s)
- Writing desk(s)
- One 55" / 140 cm and one 42" / 106 cm flat-screen HD TV in main suite, plus two 42" / 106 cm flat-screen HD TVs in bedroom two
- Interactive Media Library
- Bose® Sound Touch 30 with Bluetooth connectivity
- Illy® espresso machine
- Unlimited Premium Wifi



ROYAL SUITE

Available as a one-bedroom configuration or as a two-bedroom by adjoining with a Veranda suite (as illustrated)

ONE BEDROOM: 1130 SQ FT / 105 M² INCLUDING VERANDA (129 SQ FT / 12 M²)

TWO BEDROOM: 1528 SQ FT / 142 M2 INCLUDING VERANDA (194 SQ FT / 18 M²)

- Large teak veranda with patio furniture and floor-to-ceiling glass doors; bedroom two has additional veranda
- Living room with convertible sofa to accommodate an additional quest
- Sitting area; bedroom two has additional sitting area
- Separate dining area
- Twin beds or king-sized bed; bedroom two has additional twin beds or queensized bed
- Marble bathroom with double vanity, separate shower and full-sized bath, plus a powder room; bedroom two has additional marble bathroom with full-sized bath
- Savoir® Beds mattresses and a choice of pillows
- Walk-in wardrobe(s) with personal safe
- Vanity table(s)
- Writing desk(s)
- One 55" / 140 cm and one 42" / 106 cm flat-screen HD TV in main suite, plus two 42" / 106 cm flat-screen HD TVs in bedroom two
- Interactive Media Library
- Bose® Sound Touch 30 with Bluetooth connectivity
- Illy® espresso machine
- Unlimited Premium Wifi



SILVER SUITE

Available as a one-bedroom configuration or as a two-bedroom by adjoining with a Panorama suite (as illustrated). One suite available as a wheelchair accessible suite.

ONE BEDROOM: 786 SQ FT / 73 M² INCLUDING VERANDA (129 SQ FT / 12 M2)

TWO BEDROOM: 1119 SQ FT / 104 M² INCLUDING VERANDA (129 SQ FT / 12 M²)

- Teak veranda with patio furniture and floor-to-ceiling glass doors
- Living room with convertible sofa to accommodate an additional quest
- Sitting area
- Separate dining area
- Twin beds or king-sized bed
- Marble bathroom with double vanity, full-sized bath, separate shower; bedroom two has additional marble bathroom with full-sized bath
- Wheelchair accessible suite has a marble bathroom with vanity and separate shower (no full-sized bath as illustrated)
- A choice of pillows
- Walk-in wardrobe with personal safe
- Vanity table
- Writing desk
- Two 55" / 140 cm flat-screen HD TV in main suite, plus two 42" / 106 cm flatscreen HD TVs in bedroom two
- Interactive Media Library
- Unlimited Premium Wifi



DELUXE VERANDA SUITE SUPERIOR VERANDA SUITE CLASSIC VERANDA SUITE

Some Veranda Suites accommodate three guests. Deluxe Verandas offer preferred central location with identical accommodations to Classic and Superior Verandas.

387 SQ FT / 36 M² INCLUDING VERANDA (64 SQ FT / 6 M²)

- Teak veranda with patio furniture and floor-to-ceiling glass doors
- Sitting area
- Twin beds or queen-sized bed
- Marble bathroom with vanity, full-sized bath, separate shower
- A choice of pillows
- Walk-in wardrobe with personal safe
- Writing desk
- Two 42" / 106 cm flat-screen HD TVs
- Interactive Media Library • Unlimited Standard Wifi



PANORAMA SUITE

Available as a one bedroom configuration.

334 SQ FT / 31 M2 - DECK 9

- Sitting area
- Twin beds or queen-sized bed
- Marble bathroom with vanity, full-sized bath, separate shower
- A choice of pillows
- Walk-in wardrobe with personal safe
- Writing desk
- Two 42" / 106 cm flat-screen HD TVs
- Interactive Media Library • Unlimited Standard Wifi



VISTA SUITE

Some Vista Suites are available as a wheelchair accessible suite.*

334 SQ FT / 31 M2 - DECK 4 WHEELCHAIR ACCESSIBLE SUITE: 440-646 SQ FT / 41-60 M²

- Sitting area
- Twin beds or queen-sized bed
- Marble bathroom with vanity, full-sized bath, separate shower
- Wheelchair accessible suite has a marble bathroom with vanity and separate shower (no full-sized bath)
- A choice of pillows
- Walk-in wardrobe with personal safe

• Two 42" / 106 cm flat-screen HD TVs

- Writing desk
- Interactive Media Library
- Unlimited Standard Wifi
















* Wheelchair accessible suite




SILVER MUSE – Deck Plans

Effective from June 4th 2020



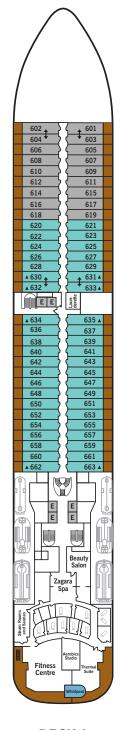


Atlantide Indochine Kaiseki La Dame



DECK 5

Reception/ **Guest Relations** Shore Concierge Dolce Vita Venetian Lounge Cruise Consultant



DECK 6

Zagara Beauty Spa Fitness Centre



DECK 7

La Terrazza Silver Note Casino

Boutique Arts Café Conference/ Card Room

DECK 8

807

809 811

815

819

821 823

841

843

845

847

849

851

853 855

857

859

861

863

865▲

814

824

826 828

▲832 ▲834

EE

840

842

846

848

850

852

854

856

858

▲ 864

844

Connoisseur's Corner

Panorama Lounge Activities Room & Outdoor Area

DECK 9

911

915

917

919

921

923

925

927

929

৳ 931

933 ▲

935 ▲

1 1 947

916 918

920

922

924

926

928

▲930

▲932

4 934

940

EE

▲ 1002 1001 🛦 1003 4 ▲1006 1005▲ 1007▲ **▲**1008 1009 🛦 **▲**1010 **▲**1012 1011▲ EE

DECK 10 Pool Deck

Pool Bar The Grill Whirlpool Area

SUITE CATEGORIES

THE RESERVE AND THE PARTY OF PERSONS ASSESSED.

.

▲1110

EE (

202 202 202 202 202

DECK 11

Tor's Observation

Library

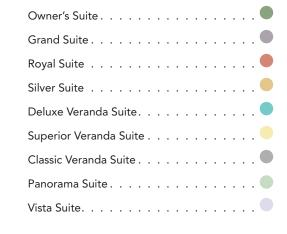
Spaccanapoli

Jogging Track

1109▲

1115▲

.



SPECIFICATIONS

Crew 411
Officers European
Guests
Tonnage
Length
Width 86 Feet / 27 Metres
Speed
Passenger Decks
3rd Guest Capacity
Connecting Suites
Built
Registry

Deckplans are for illustration porpuses only and may be subject to change

Suite diagrams shown are for illustration purposes only and may vary from actual square footage. Please refer to suite specifications for square footage.

- Butler service
- Refrigerator and bar setup stocked with your preferences
- Plush Etro® bathrobes
- BVLGARI® bath amenities, plus a choice of other European brands
- Complimentary Wifi for all suites
- Personalised stationery • Umbrella

Hair dryer

- mobile device chargers
 - Direct-dial telephone(s)

• Wall mounted USB-C

• iHome Radio / Alarm charging station (with USB cable or Qi wireless charging), NFC Bluetooth connectivity



OWNER'S SUITE

Available as a one-bedroom configuration or as a two-bedroom by adjoining with a Panorama suite (as illustrated)

ONE BEDROOM: 947-1055 SQ FT / 88-98 M² INCLUDING VERANDA (129 SQ FT / 12 M²)

TWO BEDROOM: 1281-1389 SQ FT / 119-129 M² INCLUDING VERANDA (129 SQ FT / 12 M²)

- Large teak veranda with patio furniture and floor-to-ceiling glass doors; bedroom two has additional large picture window
- Living room with sitting area; bedroom two has additional sitting area
- Separate dining area
- Twin beds or king-sized bed; bedroom two has additional twin beds or queensized bed
- Marble bathroom with double vanity, separate shower and full-sized bath. plus a powder room; bedroom two has additional marble bathroom with shower
- Savoir® Beds mattresses and a choice of pillows
- Walk-in wardrobe(s) with personal safe
- Vanity table(s)
- Writing desk(s)
- One 55" / 140 cm and one 42" / 106 cm flat-screen HD TV in main suite, plus two 42" / 106 cm flat-screen HD TVs in bedroom two
- Interactive Media Library
- Bose® Sound Touch 30 with Bluetooth connectivity
- Illy® espresso machine
- Unlimited Premium Wifi



GRAND SUITE

Available as a one-bedroom configuration or as two bedrooms by adjoining with a Veranda Suite (as illustrated).

DECK 8:

ONE BEDROOM: 1572 SQ FT / 146 M² INCLUDING VERANDA: (570 SQ FT / 53 M²) TWO BEDROOM: 1970 SQ FT / 183 M² INCLUDING VERANDA: (635 SQ FT / 59 M²)

ONE BEDROOM: 1472 SQ FT / 137 M² INCLUDING VERANDA: (474 SQ FT / 44 M²) TWO REDPOOM: 1873 SO ET / 174 M2 INCLUDING VERANDA: (538 SQ FT / 50 M²)

- Two teak verandas with patio furniture and floor-to-ceiling glass doors; bedroom two has additional veranda
- Living room with convertible sofa to accommodate an additional guest
- Sitting area: bedroom two has additional sitting area
- Separate dining area
- Twin beds or king-sized bed; bedroom two has additional twin beds or queensized hed
- Marble bathroom with double vanity, separate shower and full-sized bath. plus a powder room; bedroom two has additional marble bathroom with fullsized bath
- Savoir® Beds mattresses and a choice of pillows
- Walk-in wardrobe(s) with personal safe
- Vanity table(s)
- Writing desk(s)
- One 55" / 140 cm and one 42" / 106 cm flat-screen HD TV in main suite, plus two 42" / 106 cm flat-screen HD TVs in bedroom two
- Interactive Media Library
- Bose® Sound Touch 30 with Bluetooth connectivity
- Illy® espresso machine
- Unlimited Premium Wifi



ROYAL SUITE

Available as a one-bedroom configuration or as a two-bedroom by adjoining with a Veranda suite (as illustrated)

ONE BEDROOM: 1130 SQ FT / 105 M² INCLUDING VERANDA (129 SQ FT / 12 M²)

TWO BEDROOM: 1528 SQ FT / 142 M² INCLUDING VERANDA (194 SQ FT / 18 M²)

- Large teak veranda with patio furniture and floor-to-ceiling glass doors; bedroom two has additional veranda
- Living room with convertible sofa to accommodate an additional quest
- Sitting area; bedroom two has additional sitting area
- Separate dining area
- Twin beds or king-sized bed; bedroom two has additional twin beds or queensized bed
- Marble bathroom with double vanity, separate shower and full-sized bath, plus a powder room; bedroom two has additional marble bathroom with full-sized bath
- Savoir® Beds mattresses and a choice of pillows
- Walk-in wardrobe(s) with personal safe
- Vanity table(s)
- Writing desk(s)
- One 55" / 140 cm and one 42" / 106 cm flat-screen HD TV in main suite, plus two 42" / 106 cm flat-screen HD TVs in bedroom two
- Interactive Media Library
- Bose® Sound Touch 30 with Bluetooth connectivity
- Illy® espresso machine
- Unlimited Premium Wifi



SILVER SUITE

Available as a one-bedroom configuration or as a two-bedroom by adjoining with a Panorama suite (as illustrated). One suite available as a wheelchair accessible suite.

ONE BEDROOM: 786 SQ FT / 73 M² INCLUDING VERANDA (129 SQ FT / 12 M2)

TWO BEDROOM: 1119 SO FT / 104 M2 INCLUDING VERANDA (129 SQ FT / 12 M²)

- Teak veranda with patio furniture and floor-to-ceiling glass doors
- Living room with convertible sofa to accommodate an additional quest
- Sitting area
- Separate dining area
- Twin beds or king-sized bed
- Marble bathroom with double vanity, full-sized bath, separate shower; bedroom two has additional marble bathroom with full-sized bath
- Wheelchair accessible suite has a marble bathroom with vanity and separate shower (no full-sized bath as illustrated)
- A choice of pillows
- Walk-in wardrobe with personal safe
- Vanity table
- Writing desk
- Two 55" / 140 cm flat-screen HD TV in main suite, plus two 42" / 106 cm flatscreen HD TVs in bedroom two
- Interactive Media Library
- Unlimited Premium Wifi



DELUXE VERANDA SUITE SUPERIOR VERANDA SUITE CLASSIC VERANDA SUITE

Some Veranda Suites accommodate three guests. Deluxe Verandas offer preferred central location with identical accommodations to Classic and Superior Verandas.

387 SQ FT / 36 M² INCLUDING VERANDA (64 SQ FT / 6 M²)

- Teak veranda with patio furniture and floor-to-ceiling glass doors
- Sitting area
- Twin beds or queen-sized bed
- Marble bathroom with vanity, full-sized bath, separate shower
- A choice of pillows
- Walk-in wardrobe with personal safe
- Writing desk
- Two 42" / 106 cm flat-screen HD TVs
- Interactive Media Library • Unlimited Standard Wifi



PANORAMA SUITE

Available as a one bedroom configuration.

334 SQ FT / 31 M2 - DECK 9

- Sitting area
- Twin beds or queen-sized bed
- Marble bathroom with vanity, full-sized bath, separate shower
- A choice of pillows
- Walk-in wardrobe with personal safe
- Writing desk
- Two 42" / 106 cm flat-screen HD TVs
- Interactive Media Library
- Unlimited Standard Wifi



VISTA SUITE

Some Vista Suites are available as a wheelchair accessible suite.*

334 SQ FT / 31 M2 - DECK 4 WHEELCHAIR ACCESSIBLE SUITE: 440-646 SO ET / 41-60 M²

- Sitting area
- Twin beds or queen-sized bed
- Marble bathroom with vanity, full-sized bath, separate shower
- Wheelchair accessible suite has a marble bathroom with vanity and separate shower (no full-sized bath)
- A choice of pillows
- Walk-in wardrobe with personal safe
- Writing desk
- Two 42" / 106 cm flat-screen HD TVs
- Interactive Media Library
- Unlimited Standard Wifi















* Wheelchair accessible suite does not include full-sized bath

